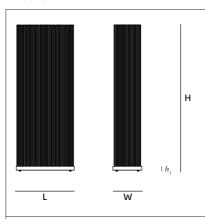
Sticks

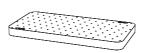
60x30 Sharp curved Wide curved 30x30 © design by Hsu-Li Teo & Stefan Kaiser

50x25 LED Extra weight Connection piece

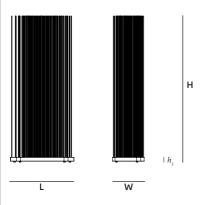


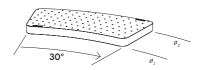
Bases

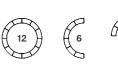




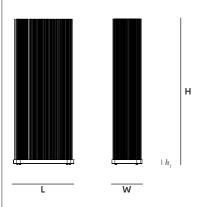
Dimensions (mm)	L	W	Н	$h_{_{I}}$
Sticks 120 with base 60x30	600	300	1220	49,50
Sticks 150 with base 60x30	600	300	1520	49,50
Sticks 180 with base 60x30	600	300	1820	49,50
Sticks 210 with base 60x30	600	300	2120	49,50

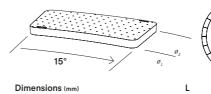






Dimensions (mm)	L	W	Н	$h_{_I}$	\emptyset_1	ø ₂
Sticks 120 with sharp curved base	652	326	1220	49,50	1992	2592
Sticks 150 with sharp curved base	652	326	1520	49,50	1992	2592
Sticks 180 with sharp curved base	652	326	1820	49,50	1992	2592
Sticks 210 with sharp curved base	652	326	2120	49,50	1992	2592



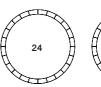


Sticks 120 with wide curved base

Sticks 150 with wide curved base

Sticks 180 with wide curved base

Sticks 210 with wide curved base



Н

1220

1520

1820

2120

49,50

49,50

W

320

320

320

320

628

628

628

628

Н	12	6
Ø	Я	
$h_{_{I}}$	Øı	Ø ₂
49,50	4284	4884
49,50	4284	4884

4284

4284

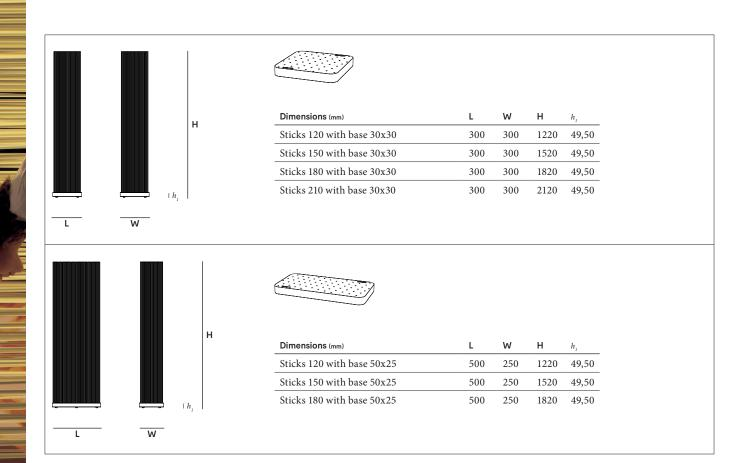
_	•
extrem	E 6
exicem	

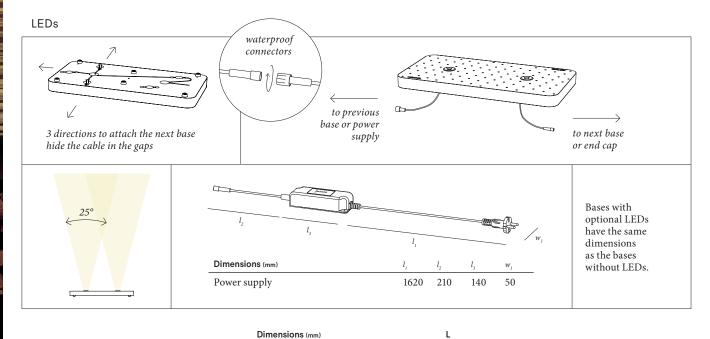
The content of this document, in particular the mentioned models, is protected by copyrights and/or design rights. The present document and its content is communicated to you for information purposes only. Any partial or total reproduction or any other use without our prior written permission is strictly prohibited. This technical sheet remains subject to possible changes. All dimensions are in mm, unless mentioned otherwise. Extremis is not responsible for the errors in the documentation of products. All measurements are approximate and are provided for informational purposes only.

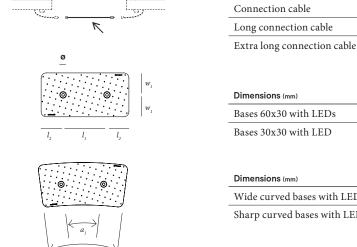
Tech sheet 20200313

4884

4884

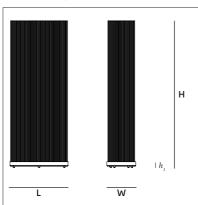






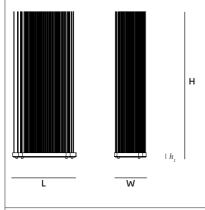
Extra long connection cable	9000			
Dimensions (mm)	Ø	$l_{_{1}}$	$l_{_2}$	$w_{_{I}}$
Bases 60x30 with LEDs	45	300	150	150
Bases 30x30 with LED	45	/	150	150
Dimensions (mm)	Ø	Α	a_1	_
Wide curved bases with LEDs	45	15°	7,5°	
Sharp curved bases with LEDs	45	30°	15°	

Extra weights



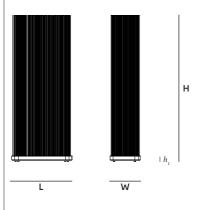


Dimensions (mm)	L	W	Н	$l_{\scriptscriptstyle I}$	$w_{_{I}}$	$h_{_I}$
Sticks 120 with base 60x30 + weight	600	300	1228	590	290	57,50
Sticks 150 with base 60x30 + weight	600	300	1528	590	290	57,50
Sticks 180 with base 60x30 + weight	600	300	1828	590	290	57,50
Sticks 210 with base 60x30 + weight	600	300	2128	590	290	57,50






Dimensions (mm)	L	W	Н	$l_{_{I}}$	$w_{_{I}}$	$h_{_{1}}$
Sticks 120 with sharp curved base + weight	652	326	1228	642	316	57,50
Sticks 150 with sharp curved base + weight	652	326	1528	642	316	57,50
Sticks 180 with sharp curved base + weight	652	326	1828	642	316	57,50
Sticks 210 with sharp curved base + weight	652	326	2128	642	316	57,50





Dimensions (mm)	L	W	Н	$l_{\scriptscriptstyle I}$	$w_{_{I}}$	$h_{_1}$
Sticks 120 with wide curved base + weight	628	246	1228	618	236	57,50
Sticks 150 with wide curved base + weight	628	246	1528	618	236	57,50
Sticks 180 with wide curved base + weight	628	246	1828	618	236	57,50
Sticks 210 with wide curved base + weight	628	246	2128	618	236	57,50





Dimensions (mm)	L	W	Н	$l_{_{1}}$	$w_{_{I}}$	$h_{_{I}}$
Sticks 120 with base 30x30 + weight	300	300	1228	290	290	57,50
Sticks 150 with base 30x30 + weight	300	300	1528	290	290	57,50
Sticks 180 with base 30x30 + weight	300	300	1828	290	290	57,50
Sticks 210 with base 30x30 + weight	300	300	2128	290	290	57,50



PLASTIC BAG 1: RUBBER BASE



Box dimensions (mm)		L	W	Н	Qty (#)	Volume (m³)	Gross weight (kg)	Net weight (kg)	Packaging weight (kg)
Rubber base 60x30	Bag 1	600	300	40	1	0,01	10,01	10,00	0,01
Rubber base 60x30 with LEDs	Box 1	630	310	60	1	0,01	10,41	10,11	0,30
Rubberwood base 60x30	Box 1	630	310	60	1	0,01	4,90	4,60	0,30
Rubberwood base 60x30 with LEDs	Box 1	630	310	60	1	0,01	4,90	4,60	0,30
Extra weight for bases 60x30	Box 1	630	310	60	1	0,01	10,31	10,01	0,30
Rubber base sharp curved	Bag 1	630	310	40	1	0,01	10,01	10,00	0,01
Rubber base sharp curved with LEDs	Box 2	715	325	52	1	0,01	10,41	10,00	0,41
Rubberwood base sharp curved	Box 2	715	325	52	1	0,01	5,01	4,60	0,41
Rubberwood base sharp curved with LEDs	Box 2	715	325	52	1	0,01	5,01	4,60	0,41
Extra weight for bases sharp curved	Box 2	715	325	52	1	0,01	10,62	10,21	0,41
Rubber base wide curved	Bag 1	630	310	40	1	0,01	10,01	10,00	0,01
Rubber base wide curved with LEDs	Box 2	715	325	52	1	0,01	10,41	10,00	0,41
Rubberwood base wide curved	Box 2	715	325	52	1	0,01	5,01	4,60	0,41
Rubberwood base wide curved with LEDs	Box 2	715	325	52	1	0,01	5,01	4,60	0,41
Extra weight for bases wide curved	Box 2	715	325	52	1	0,01	10,62	10,21	0,41
Rubber base 30x30	Bag 1	660	330	40	1	0,01	5,01	5,00	0,01
Rubber base 30x30 with LED	Box 1	630	310	60	1	0,01	5,36	5,06	0,30
Rubberwood base 30x30	Box 1	630	310	60	1	0,01	2,60	2,30	0,30
Rubberwood base 30x30 with LED	Box 1	630	310	60	1	0,01	2,60	2,30	0,30
Extra weight for bases 30x30	Box 1	630	310	60	1	0,01	5,05	4,75	0,30
Rubber base 50x25	Bag 1	500	250	40	1	0,01	7,01	7,00	0,01



Box dimensions (mm)		L	W	н	Qty (#)	Volume (m³)	Gross weight (kg)	Net weight (kg)	Packaging weight (kg)
Rods 120 for base 60x30	Bag 1	1900	110	65	2	0,02	5,88	5,98	0,10
Rods 150 for base 60x30	Bag 1	1900	110	65	2	0,02	7,36	7,46	0,10
Rods 180 for base 60x30	Bag 1	1900	110	65	2	0,02	8,82	8,92	0,10
Rods 210 for base 60x30	Bag 1	2200	110	65	2	0,03	10,30	10,40	0,10
Rods 120 for base 30x30	Bag 1	1900	110	65	1	0,01	3,15	3,20	0,05
Rods 150 for base 30x30	Bag 1	1900	110	65	1	0,01	3,95	4,00	0,05
Rods 180 for base 30x30	Bag 1	1900	110	65	1	0,01	4,67	5,17	0,05
Rods 210 for base 30x30	Bag 1	2200	110	65	1	0,02	5,48	5,98	0,05
Rods 120 for base 50x25	Bag 2	1900	110	65	2	0,01	4,00	4,05	0,05
Rods 150 for base 50x25	Bag 2	1900	110	65	2	0,01	5,00	5,05	0,05
Rods 180 for base 50x25	Bag 2	1900	110	65	2	0,01	6,00	6,05	0,05



Materials	Key facts	Thickness	Layer thickness	Density	In/outdoor	Water	UV colour fastness	Flame retarding
		mm	micron					
Fibre glass rods	 Made with pultrusion technique: a non-stop process of fibre glass wires pulled through a bath of polyester Strong Lightweight 	6	n.a.	0,45 10 ³ kg/m ³	Outdoor & indoor	n.a.	Very good: colour can fade to some extent when exposed to UV	/
Rubber base	Made from mostly regenerated rubber, more ecological Rubber can cause black marks on the floor by direct contact Use protection feet	40	n.a.	1,25 10 ³ kg/m ³	Outdoor & indoor	n.a.	Good	/
Rubberwood base	Wood of the rubber tree, very valuable High stability Easy to process Ecologically sustainable wood Treated with oil to make it more resistant to dirt and to maintain its colour	40	n.a.	600 g/m ²	Indoor	n.a.	n.a.	/
Optional LED	 Colour temperature of 6500K (cool white) or 3000K (warm white) Beam angle of 25° 350mA 2 x 3,2W 100 - 220 V; 50 - 60 Hz Up to 20 LEDs per plug, i.e. 10 straight or curved bases 	n.a.	n.a.	n.a.	Outdoor & indoor	IP65	1	1
Lead, plug & stop	 Supplied plug is of the type F In countries where this plug is not used, a plug will have to be fitted locally by an electrician Up to 18 LEDs per plug, i.e. 9 straight or curved bases in a row 	n.a.	n.a.	n.a.	Outdoor & indoor	IP65	1	1
Hot dip galvanised steel extra weight	 Most durable method for protecting metal from rusting Protective layer Very long life span 100% recyclable Cradle to Cradle Certified™ 	8	n.a.	7,50 10 ³ kg/m ³	Outdoor & indoor	n.a.	Very good, galvanisation will however become less shiny when used outdoors	NEN- EN13501- 1 A1 *

^{*} NEN-EN13501-1 A1

Class A1 products will not contribute to fire in any stage, including fully developed fire. For this reason, they are assumed to be capable of satisfying all requirements of all lower classes as well.

Warnings 🛆

General

- Do not use any sharp tools to open the packaging.
 We strongly advise against using power tools.
- Tripping hazard, mind your step.
- Do not put out cigarettes on the Sticks.
- Not grafitti proof.
- · To avoid danger of suffocation, keep plastic bags away from babies and children.
- · Colours can differ over years and from batch to batch.

- · Anchoring the product has to be done by qualified
- For anchoring: use suitable bolts or screws from a specialized store depending on the material your terrace is made of.
- · We consequently recommend that you thoroughly dust or rinse the rods before inserting them into the bases to reduce these fibres to a minimum.
- Do not touch the fibre glass rods with your bare hands. Always use gloves to assemble Sticks. During the production process tiny glass fibres may come loose and could stick on the rods. In case of skin contact they may

- cause slight irritation. We consequently recommend that you thoroughly dust or rinse the rods beofre inserting them into the bases to reduce these fibres to a minimum.
- · Do not allow anyone to use the rods for playing or jousting. This may cause injuries.
- Because of the specific characteristics of the production process of fibre glass, colours can only be reproduced approximatively and colour differences may occur. This is the case for both standard colours as for colours upon request.
- Rubberwood bases are not suitable for outdoor use.
- · When using the Sticks high up or in windy places, we advise you to attach the bases to the ground. In places where this is not possible, we offer a weighted base.
- Due to their more limited wind resistance, we advise you most strongly not to use the 50 x 25 cm bases outdoors.
- Make sure the electrical modules (bases with LED lighting, cables, adapters and switches) never end up in a puddle.

Fibre glass

Stains should be removed immediately with a clean, soft cloth, particularly in case of dark-coloured liquids such

- as wine, ink, coffee, coke, oil or bird droppings. If left to dry, these liquids may cause permanent damage!
- Avoid usng aggressive and abrasive products.
- In case of stubborn stains, we recommend using a magic
- The white hue can change to some extent when exposed to UV
- · With darker colors, the ends may look lighter because of the white glass fibers.
- · Color variations are possible, and even likely. This is intrinsic to this production technique. It contributes to the natural effect.

Rubber

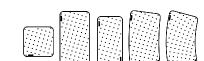
- · Rubber can cause stains on delicate floor, therefore, we advise to use the plastic feet.
- · Rubber can cause stains on carpets, therefore, we advise to use only the wooden bases on carpets
- · Rubber has a distinctive smell but it will fade over time.

Applications

4 heights

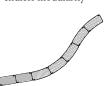
Private: living rooms, kitchens, on terraces, patios, ...

Public: offices, company terraces, restaurants, hotels, ..



square, straight, small, wide curve, sharp curve

endless modularity







Maintenance

Find maintenance instructions at the downloads section of extremis.com for:

RUBBER & FIBRE GLASS RODS

• The rubber and the fibre glass rods do not require special maintenance. They can simply be kept dustfree with a slightly damp cloth.

Floor fastening

Sticks base can be anchored to the ground by drilling a hole in the ground and putting a screw (ø 6mm) through the middle of the base (instead of a rod) in the ground.

Good to know

- In 2003, Extremis launched the most internationally oriented product of a Chinese-German couple living in Australia, put on the market by a Belgian company, and (partially) manufactured in Sri Lanka. The Sri Lanka production unit is part of a development project set up by the 'Building a Future Foundation'. BAF Foundation is a special purpose
 - foundation that is established with the sole and only purpose to create a future for the youth along the coastal areas affected by tsunami by bringing in new activities, technologies, skills and trainings in order to generate such economic activities and employment opportunities
- You do not have to insert all the rods. To achieve more transparency, you can always put fewer sticks in bases
- You can combine different lengths.

F.a.q.

Q: How many rods are there in one base?

A: 1 bunch of rods = 49 rods or 32 rods.

- Bases $60x30 \rightarrow 2$ bunches of 49 rods = 98 rods
- Bases 30x30 → 1 bunch = 49 rods
- Base $50x25 \rightarrow 2$ bunches of 32 rods = 64 rods
- Q: Are the rods safe for children? Can this material cause skin irritations by touching the rods?
- A: The rods are covered with a protective layer, so the fibre glass won't hurt the skin. Because of the production process, some fibre glass dust may stick to the rods, so we advise to wear gloves for the assembly.
- Q: How many bases with LEDs can be fixed to each other with only 1 power supply?
- A: Up to 9 bases with 1 power supply.
- Up to 8 bases with 1 power supply & a connection cable of 1 metre.
- Up to 6 bases with 1 power supply & a connection cable of 4 metres.
- Up to 4 bases with 1 power supply & a connection cable of 9 metres.

Curved bases

A wide curved base (D4) and a sharp curved base (D2) are available.

RUBBER OR WOODEN BASE CURVED D4 24 pieces create a complete cirle of ø 4,20 m 12 pieces create a half cirle 6 pieces create a quarter circle

RUBBER OR WOODEN BASE CURVED D2 12 pieces create a complete cirle of ø 2,10 m

6 pieces create a half cirle

3 pieces create a quarter circle

